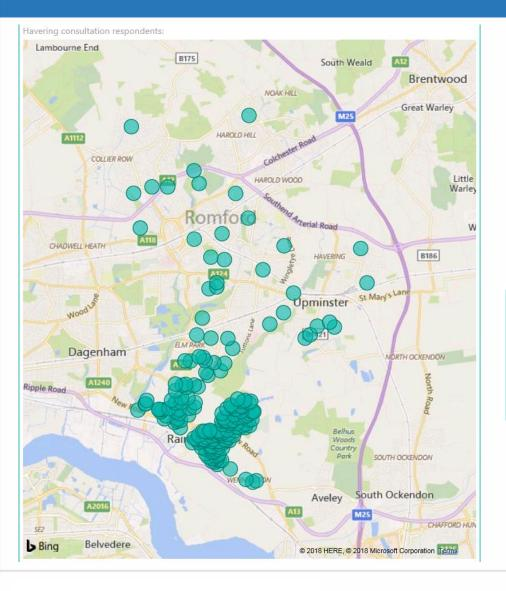


Chafford Sports Complex Consultation Results and Analysis December 2018





467 respondents

288 respondents from Havering\*

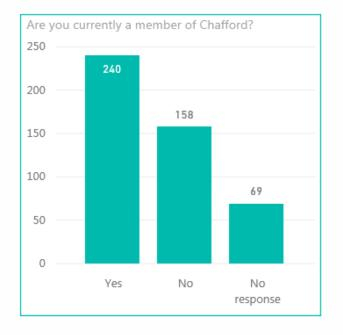
#### 2 responses from outside RM postcode\*

Average distance (km) of respondents from Chafford Sports Complex (excluding non-Havering residents and unrecognised nonstandardised postcodes) **1.80** 

\*from those respondents who gave a correct postcode.

## **Membership status**







The average distance of a member from Chafford is 1.4km

The average distance of a nonmember from Chafford is 2.4km.

Of the 240 respondents who were members of Chafford, 168 (70%) had used the sports complex during the week prior to their response.

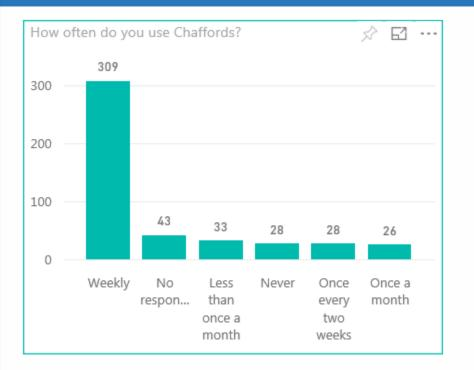
Of the 158 respondents who were not members of Chafford, 51 (32%) had used the sports complex during the week prior to their response.

69 respondents did not provide membership status.

## **Frequency of use**



www.havering.gov.uk



309 out of 467 (66%) respondents use Chafford sports complex weekly.

28 out of 467 (6%) respondents have never used Chafford Sports Complex, with a further 33 (7%) attending less than once a month.

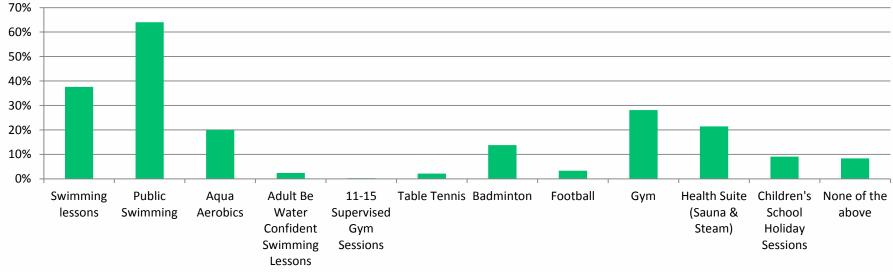
Of the 240 respondents who were members of Chafford, 193 (80%) attend weekly.

Of the 158 respondents who were not members of Chafford, 53 (34%) attend weekly.

## **Activities**

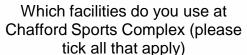


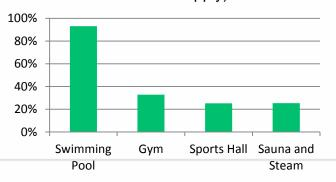
## Which of the following activities have you attended at Chafford Sports Complex in the past 6 months? Please tick all that apply.



The swimming pool is by far the most commonly used facility at Chafford Sports Complex.


217 out of 240 members (90%) use the pool. 103 out of 158 non-members (65%) use the pool.

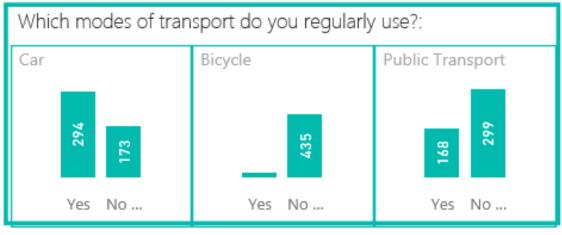




## Transport

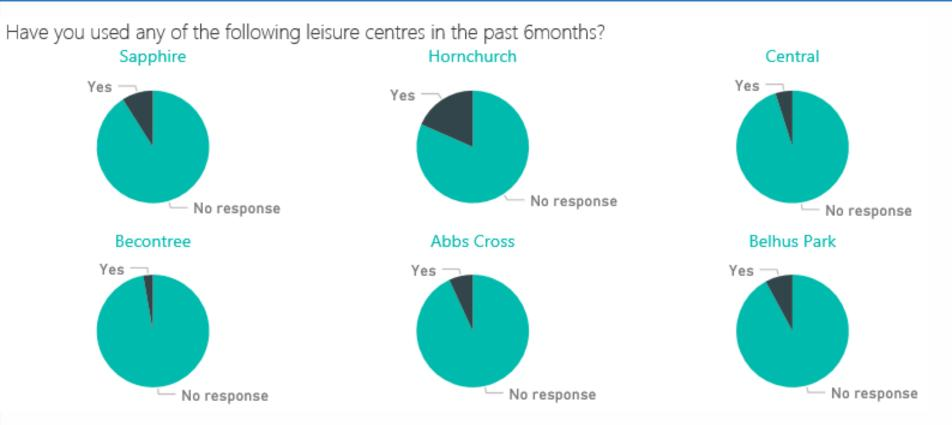






# **Alternative Leisure Centres**





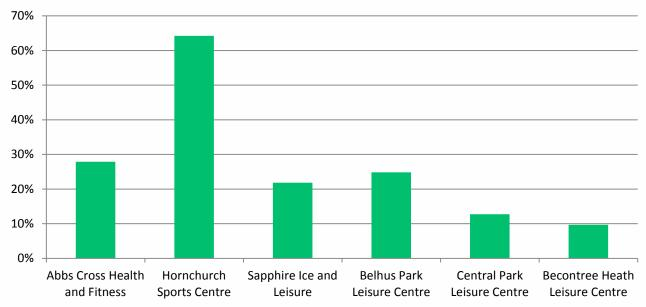
The most popular alternative leisure centres are Hornchurch (86 responses, 18%) Sapphire Ice & Leisure (42 responses, 9%) and Belhus Park (37 responses, 8%)

This can be analysed further by activity type if required.

## **Alternative Leisure Centres**



If Chafford Sports Complex was not available for public/community use, would you use any of the following facilities — please tick all that you would use:



Answer Choices	Responses	
Abbs Cross Health and Fitness	28%	46
Hornchurch Sports Centre	64%	106
Sapphire Ice and Leisure	22%	36
Belhus Park Leisure Centre	25%	41
Central Park Leisure Centre	13%	21-
Becontree Heath Leisure Centre	10%	16
	Answered	165
	Skipped	302

# Impact of not using Chafford



Q. If Chafford Sports Complex was not available for public/community use, please tell us what the **impact** would be for you, and what you would intend to do to promote your health and wellbeing?

'Impact' Theme	Number of comments	Nature of impact – response featured any of the following words or statements:
Swimming	180 (including 62 references to swimming lessons)	Swimming; swim; pool; water; swimming lessons
Travel	141	Travel; journey; walk; car; bus; distance; transport; local
Health	99	Health; wellbeing; fit / fitness; mental health; lifestyle
Social	55	Social; community; crime; family

362 Answered Skipped

105

From the responses to this question it is clear that the impact would be felt most amongst local residents who value the ability to walk to the pool for either their own leisure or for their children's swimming lessons.

\*Further analysis of responses to this question by location and activity type can be undertaken if required.



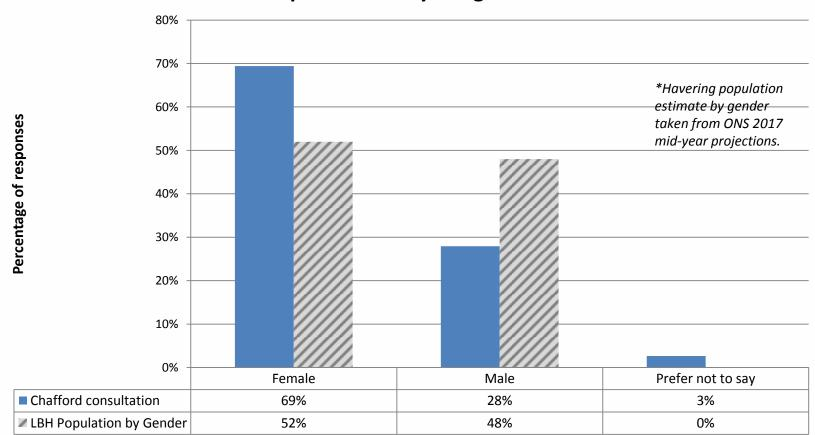
Q. The Council is facing a difficult decision. If you have any suggestions about how community leisure provision could be maintained in the area, please provide your comments below.

'Impact'	Number of comments	Nature of impact – response featured any
Theme		of the following words or statements:
Asset	33	Repair/s; building; maintenance
Disparity of	47	Invest(ment); neglect; poor relation;
investment		Funding; fair / unfair; Upgrade

Answered	263
Skipped	204

The majority of responses to this question related to perceived disparity of investment in the area local to Chafford sports complex, suggesting other areas of Havering are better funded and have access to superior facilities.





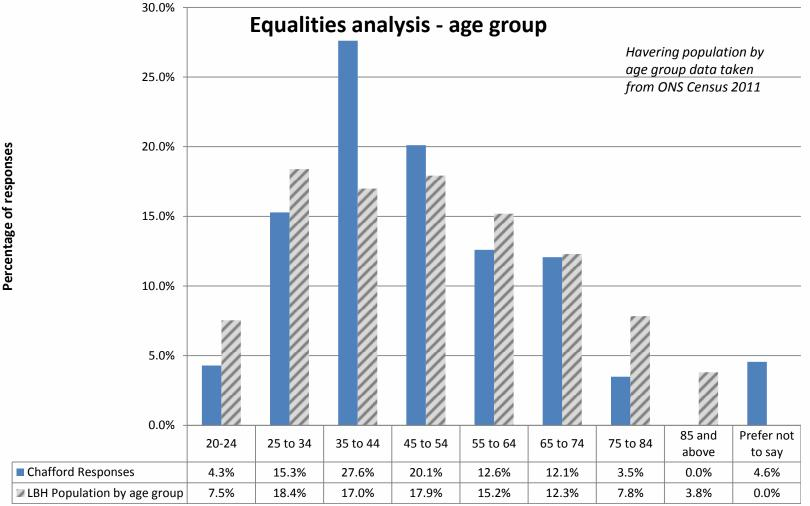
#### **Equalities Analysis - gender**

Responses from females (69%) were much higher than the Havering average of 52%, and responses from male residents (28%) were lower than the Havering average (48%).

91 respondents did not answer this question.

## Analysis of responses by age group





The highest number of responses (27%) were received from the 35 to 44 year old age group. This is significantly higher than the Havering average. 94 respondents did not answer this question.

## Analysis of responses by disability



#### Equalities analysis – disability

13% of respondents to the Chafford consultation considered themselves to have a disability, impairment or health condition. This is compared to 19% Havering average for working-age residents\*.

#### Source: ONS Annual Population Survey (Jan 2015-Dec 2015),

Which description best describes your impairment?		Responses	
Sensory – e.g. mild deafness; partially sighted; blindness		13	
Physical – e.g. wheelchair user		8	
Mental Illness – e.g. bipolar disorder; schizophrenia; depression		9	
Developmental – e.g. autistic spectrum disorders (ASD); dyslexia; dyspraxia	7%	4	
Learning Disability / condition – e.g. Down's syndrome; Cerebral Palsy		8	
Long-term Illness / Health condition – e.g. cancer, HIV, diabetes, chronic heart			
disease, stroke	40%	24	
Other (please provide more information on your impairment)		20	

407 respondents did not answer this question.

\*please note more than one description may be given per person